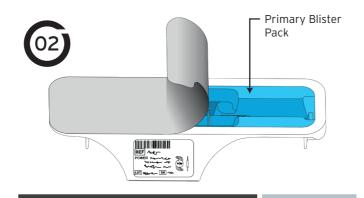



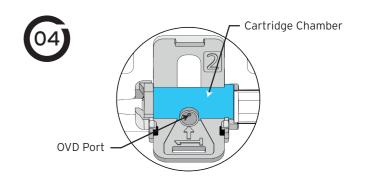
Completely peel back the lid of the first blister pack.



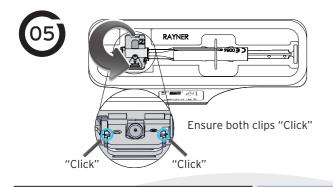
Carefully peel back the lid half way down the second blister pack.



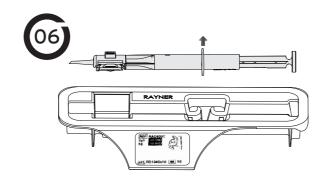
Carefully drain the saline from the blister tray and peel off remaining lid. **Do not remove the injector from the blister tray.** For hydrophilic lenses, do not wait more than 3 minutes before adding OVD - dehydration risk.



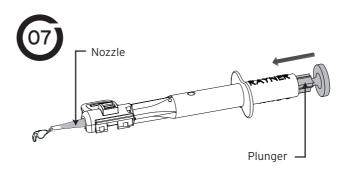
Insert the viscoelastic cannula into the opening marked with an arrow on the cartridge and apply sufficient OVD to completely fill the cartridge. **NOTE**: Rayner's patented "Lock & Roll" injector technology uses the mechanical force of OVD inserted into the indicated port to move the IOL from 'storage' to 'roll ready' position at the bottom of the cartridge; do not add OVD directly via the nozzle tip.



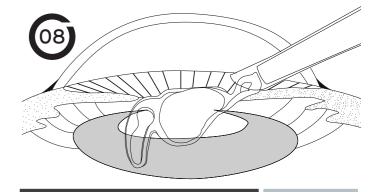
Keep the injector in the tray and close the cartridge firmly together by pushing the moving half of the cartridge (labelled 2) against the fixed half until you hear it click closed. **Check both clips have "clicked" shut and secured the cartridge.** 



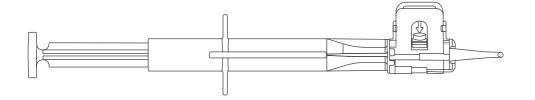
Gently lift out the injector from the tray.



Press the plunger in a slow and controlled manner. If excessive resistance is felt this could indicate a blockage; discontinue use of the product and return the product and all packaging to Rayner. In the case of IOL rotation during ejection from the nozzle, gently rotate the injector in the opposite direction to counteract any movement.



Stop depressing the plunger when the IOL exits the nozzle. Discard the injector after use. Following implantation, irrigate/aspirate to eliminate any OVD residues from the eye, especially behind the IOL.

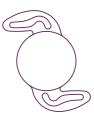






















## Notes

Notes	

RayOne Power Range					
Model Number	RAO600C Aspheric RAO610T Toric RAO613Z Trifocal Toric RAO800C Hydrophobic RAO850B Hydrophobic BLF	RAO100C Spheric RAO603F Trifocal RAO200E EMV			
Aspheric & Spheric	-10.0 D to +7.0 D (1.0 D increments, inc. plano) +8.0 D to +30.0 D (0.5 D increments) +31.0 D to +34.0 D (1.0 D increments)				
Toric standard	SE +8.0 D to +30.0 D (0.5 D in Cylinder +1.0 D to +6.0 D (0.5	•			
Toric made to order	SE -9.5 D to +34.5 D (0.5 D increments)  Cylinder +1.0 D to +11.0 D (0.5 D increments)  Availability is subject to power combination				
Trifocal Trifocal Toric	0.0 D to +30.0 D (0.5 D incrense SE +6.0 D to +30.0 D (0.5 incrense) Cylinder +0.75 D, +1.5 D, +2.25 +3.75 D, +4.5 D	rements)			

RayOne Power Range					
Hydrophobic	-10.0 D to +7.0 D (1.0 D increments, inc. Plano)				
	+8.0 D to +30.0 D (0.5 D increments)				
	+31.0 D to +32.0 D (1.0 D increments)				
Hydrophobic BLF	+0.0 D to +7.0 D (1.0 D increments)				
	+8.0 D to +30.0 D (0.5 D increments)				
	+31.0 D to +32.0 D (1.0 D increments)				
EMV	+10.0 D to +30.0 D (0.5 D increments)				
RayOne Technical Information					
IOL Overall Diameter	12.5 mm				
IOL Optic Diameter	6 mm				
Injector Nozzle Size	1.65 mm				

Rayner	Representative
--------	----------------

## Telephone:

Estimated Constants for Optical Biometry									
	SRK/T	Haigis		HofferQ	Holladay	Holladay II	Barrett (	Jniversal II	
	A-constant	a0	a1	a2	pACD	SF	pACD	LF	DF
Aspheric, Spheric, Hydrophobic, Hydrophobic BLF, EMV	118.6	1.17	0.40	0.10	5.32	1.56	5.32	1.67	0
Toric	118.6	1.17	0.40	0.10	5.32	1.56	5.32	1.67	4 (SE)
Trifocal, Trifocal Toric	118.6	1.044	0.40	0.10	5.32	1.56	5.32	1.67	3.5

For Contact Ultrasound, the estimated A-constant is 118.0. Please note that the constants indicated for all Rayner lenses are estimates and are for guidance purposes only. Surgeons must always expect to personalise their own constants based on initial patient outcomes, with further personalisation as the number of eyes increases.

If you experience a problem with a Rayner product, please immediately contact feedback@rayner.com

GLOBAL HQ & UK OFFICE RAYNER INTRAOCULAR LENSES LIMITED 10 Dominion Way Worthing, West Sussex BN14 8AQ. United Kingdom Tel: +44 (0) 1903 258 900 Email: iol\_enquiries@rayner.com Web: rayner.com

UK CUSTOMER SERVICE
Tel: +44 (0) 1903 854 560
Email: orders@rayner.com

GERMANY CUSTOMER SERVICE

Tel: +49 30 629 0783 - 0 Email: info.de@rayner.com

ITALY CUSTOMER SERVICE
Tel: +39 029 475 2926

Email: ordini@rayner.com

SPAIN CUSTOMER SERVICE
Tel: +34 910 480 055
Email: pedidos@rayner.com

PORTUGAL CUSTOMER SERVICE

55 Tel: +35 122 120 6400 er.com Email: pedidos@rayner.com

